
Erasmus + Project: "Let's Enjoy Dialoguing"

Project Code: 2016-1-ES01-KA219-024923





The European Commission support for the production of this publication does not constitute an endorsment of the contents which reflects the views only of the authors and the Commission cannot be held responsible for any use which may be made of the information contained therein"



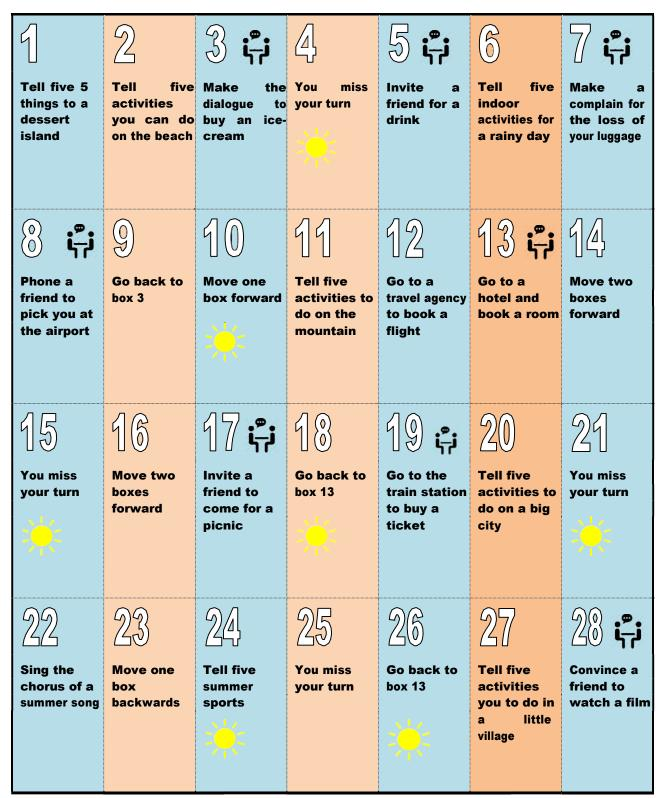
These are different examples of communicaion games created for the project.

It is very easy to play, you just need a dice and some jettons. The students can play individually or in group.

We have created some examples for the project LEd but you can create your own's.











Sing the chorus of a box winter song backwards Tell a short story

You miss your turn



Go back to

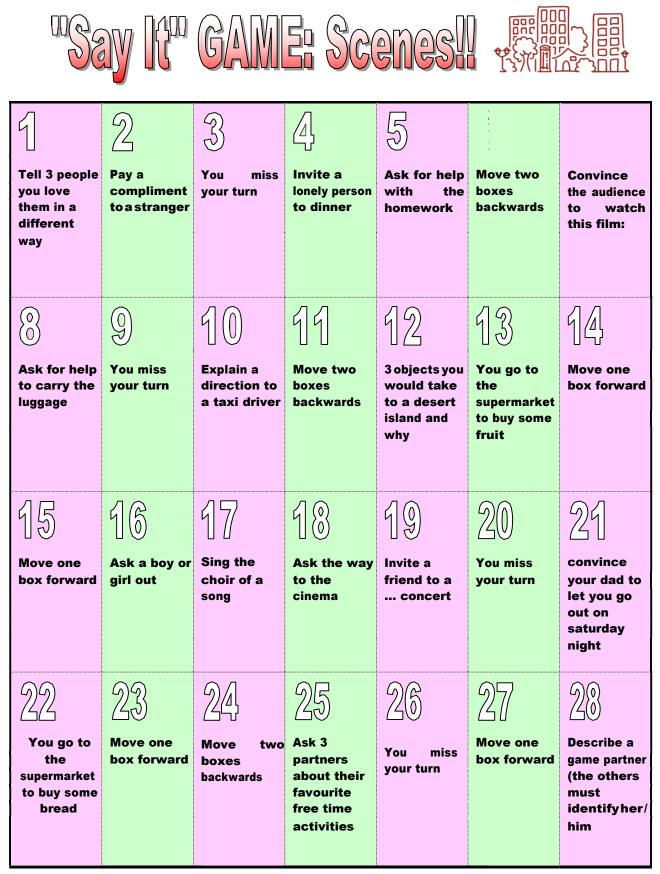
activities you to do in а little village







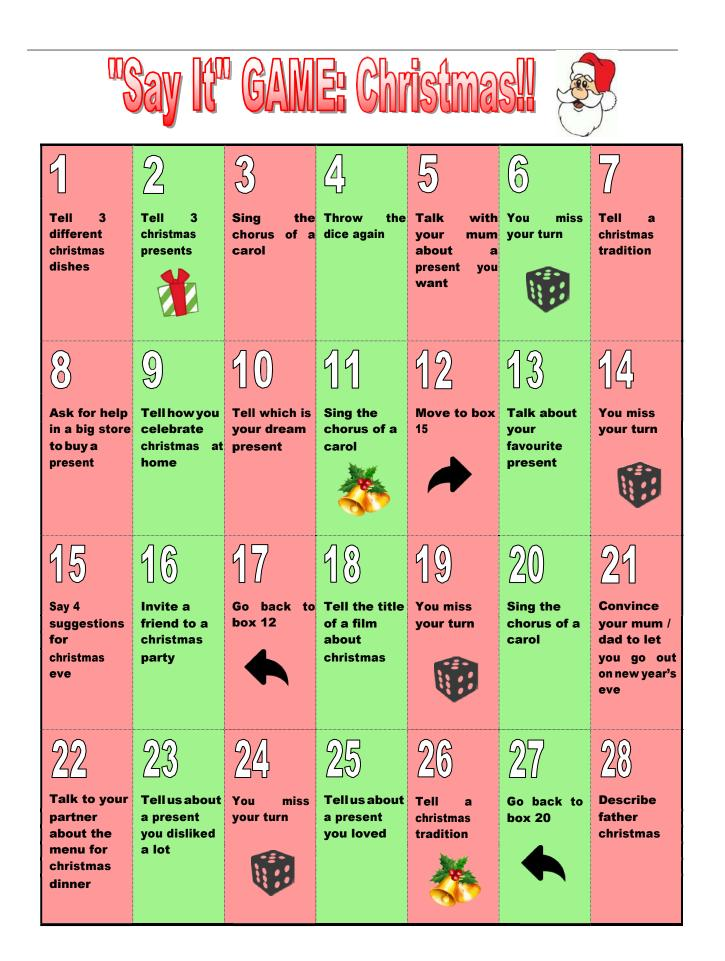
Erasmus+ Programme of the European Union



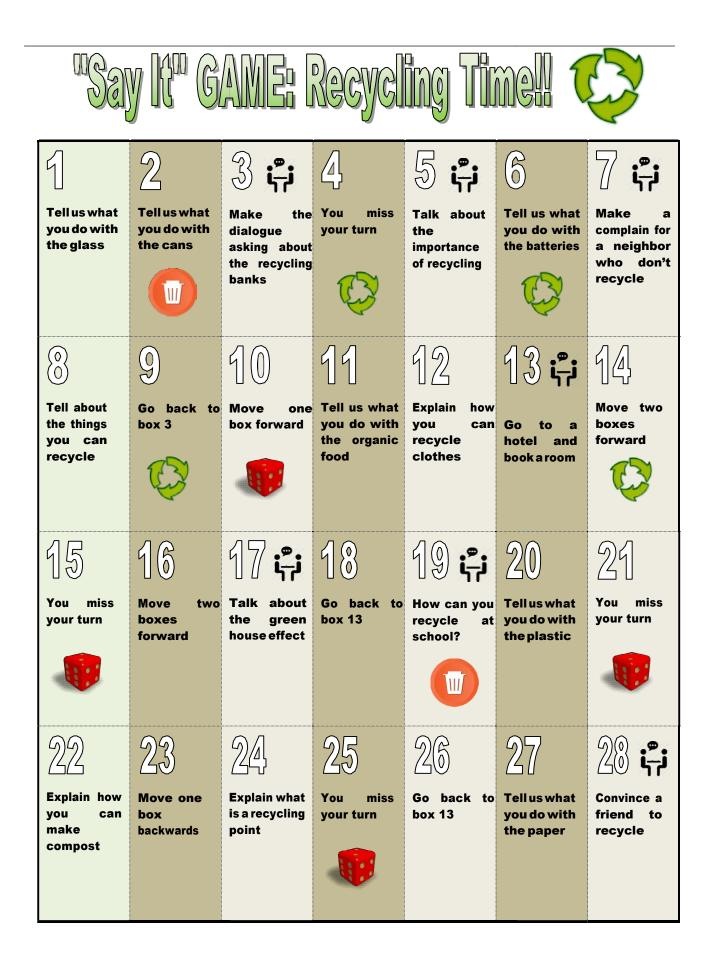
















1	2	3 :	4	5 :₁;	6	7 i r i
Tell us how to make an omelette	Describe the national holiday	Make the dialogue asking the way to a museum	your turn	Ask your friend about a holiday destination in Spain	-	Make a complaint in a restaurant because the lunch is cold
Tell us five important cities in Spain and why they are important	Go back to box 3	10 Move one box forward	Tell us about the education system in Spain	Talk about the typical drink from Asturias, the cider	Go to a hotel and book a room	Move two boxes forward
15	16	17	18	19 ដុ	20	21
You miss your turn	Move two boxes forward	Talk about how we celebrate Christmas in Spain	Go back to box 13	You want to book a typical dinner in a restaurant. Make the dialogue	Tell us some important geographical features in Spain	You miss your turn
22	23	24	25	26	27	28 :, ;
Explain how to cook paella	Move one box backwards	Describe our National costume	You miss your turn	Go back to bo x 13	Tell us how to play this game	Convince a friend to come to Spain on holidays







